

# Teacher Planner

Systematic Synthetic Phonics (SSP)



- Systematic Synthetic Phonics Programme
- Complete Letters & Sounds Progression
- Daily and Weekly Lesson Plans





### **Letter Sound 'h'**

## Week 5 - Monday

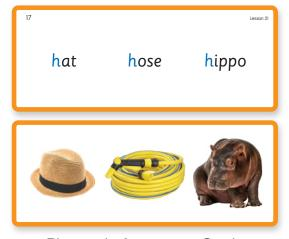
	Objective	Learn and practise letter / sound h.
	Revise	Recall s a t p i n m d g o c k ck e u r using flashcards.
		<ul> <li>Hear Phonemes - Share 3 images or objects beginning with phoneme h (hαt hose hippo) say aloud, emphasis on initial letter. What can the children hear?</li> </ul>
		<ul> <li>Teach grapheme and alliteration caption 'h' happy hippo.</li> </ul>
		<ul> <li>Lowercase formation caption: Top to bottom, up to the middle and over.</li> </ul>
		Formation of grapheme - Trace h in the air.
		<ul> <li>Decoding – Explain using mnemonic on page 41.</li> </ul>
Ō	Teach 10mins	<ul> <li>Present the whole words on the IWB or flashcards him had hut to read. Model pressing the sound buttons to make the phoneme and model merging phonemes together to blend the words.</li> </ul>
		• Encoding – Explain using mnemonic on page 41.
		<ul> <li>Use a phoneme frame to show the children how to build the word hat with letters. Model writing the word.</li> </ul>
		<ul> <li>Alien Word of the Day - hap.</li> </ul>
		<ul> <li>Common Exception Words - his has.</li> </ul>
		Highlight the tricky part of CEWs his has. Explain that 's' can make a $/z/$ sound).
		<ul> <li>High Frequency Words - had him.</li> </ul>
		Model action and caption as children practise forming the letter.
		Write 'h' with magic finger in the air or trace on a partners back.
心	Practise 10mins	Give out whiteboards or paper and practise writing the formation.
G		Blending for Reading - Read a Caption  Write a caption on the board and share an image of a hot hat with children, then try to read the caption together.
		a hot hat.
		Segmenting for Spelling - Full Circle
Ō	Apply 5mins	Start with the first word and change letters to make different words. Tell the children when they hear the first word 'hop' again at the end they can say "Full Circle".
		hop hip hit hut hot hop
		Sing 'Hickory Dickory Dock'.
		Read 'Hippo Wears a Hat' fiction book by Nick Sharratt.
		Draw 'h' in a variety of sizes and media, for example using chalk to draw on the ground.
	End of Session	Make grapheme with playdough.
		Explore words in environment for decoding.
		Use letters for building words and encoding.
		NA all and a second land a

Make paper hats.


#### Phase 2 - Letter Sounds

#### Lesson 21

#### **Resources**



h
happy hippo




Grapheme to Phoneme Cards

JL686 / HP00053054

Phonemic Awareness Cards
JL691 / HP00053055







Read & Write Decodables

JL690 / HP00055798

Phoneme Frame Cards
JL689 / HP00055799

Alien Word Cards
JL692 / HP00053056









Common Exception Word Cards

JL687 / HP00055800

High Frequency Word Cards

JL688 / HP00055802

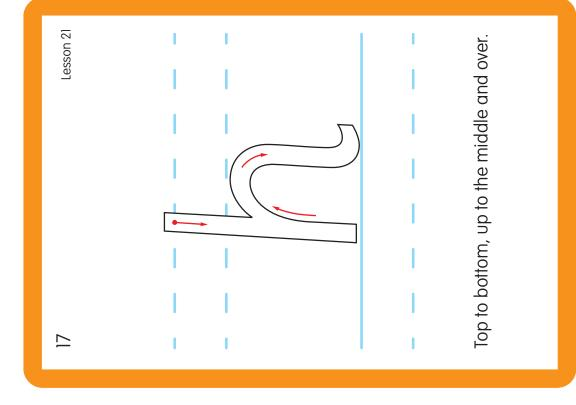


Lesson 21

/

hose

hippo






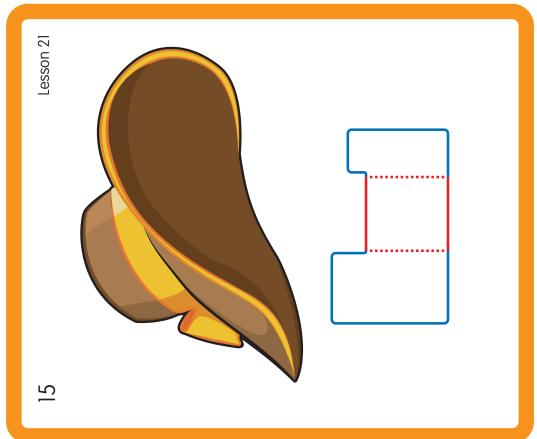
## a hot hat


Read & Write Decodables - Phase 2, Book 2




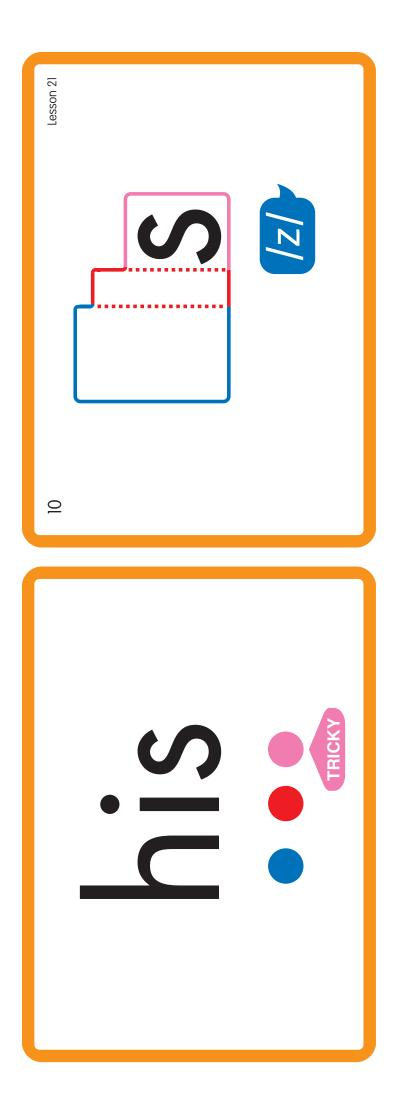
2 Lesson 21

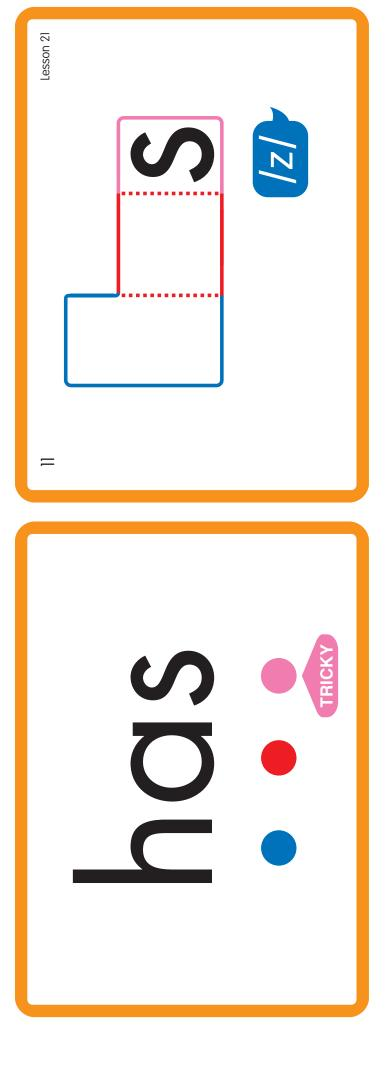




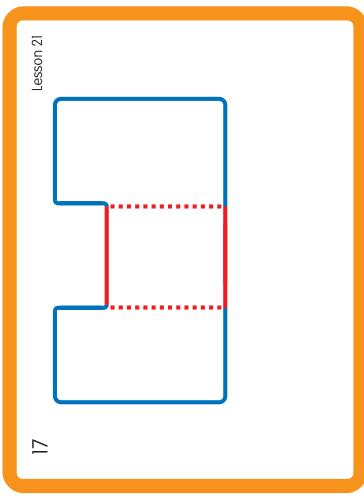


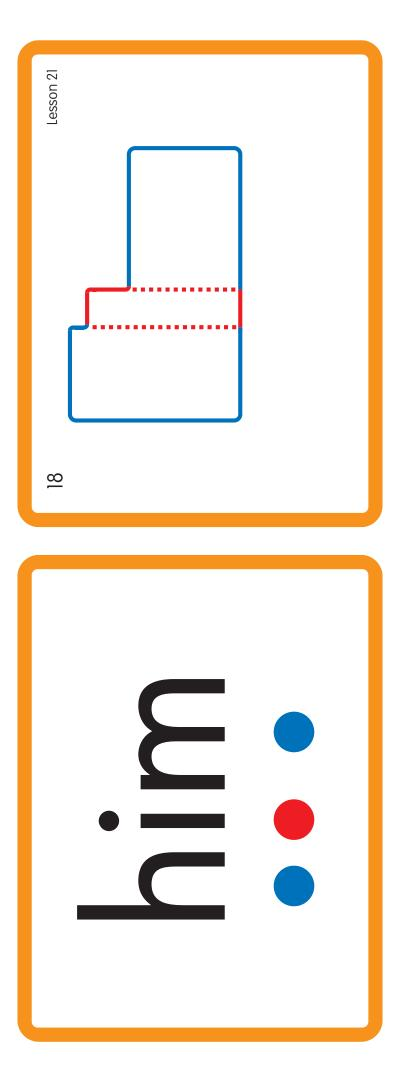












### **Letter Sound 'b'**


## Week 5 - Tuesday

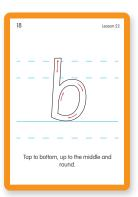
	Objective	Learn and practise letter / sound b.
	Revise	Recall s α t p i n m d g o c k ck e u r h using flashcards.
		<ul> <li>Hear Phonemes - Share 3 images or objects beginning with phoneme b (ball bat banana) say aloud, emphasis on initial letter.</li> </ul>
		Teach grapheme and alliteration caption 'b' bouncy ball.
		<ul> <li>Lowercase formation caption: Top to bottom, up to the middle and round.</li> </ul>
		Formation of grapheme - Trace b in the air.
		<ul> <li>Decoding – Explain using mnemonic on page 41.</li> </ul>
Č	Teach 10mins	<ul> <li>Present the whole words on the IWB or flashcards bat bet bin to read. Model pressing the sound buttons to make the phoneme and model merging phonemes together to blend the words (option to have a different coloured sound button for under the vowel).</li> </ul>
		<ul> <li>Encoding – Explain using mnemonic on page 41.</li> </ul>
		<ul> <li>Use a phoneme frame to show the children how to build the word bed with letters. Model writing the word.</li> </ul>
		Alien Word of the Day - bon.
		High Frequency Words - big back but.
		Model action and caption as children practise forming the letter.
		Write 'b' with magic finger in the air or trace on a partners back.
		Give out whiteboards or paper and practise writing the formation.
ሕ	Dygatica 10mina	Blending for Reading - Bingo
G	Practise 10mins	Give pairs of children a bingo board to share, with 'b' words using vowels they have already learnt, and read aloud words. Children can add a counter or mark their bingo board if they have the word. Children can shout "Bingo!" when they complete their board.
		bat bet bot bin bun
		Segmenting for Spelling - Write a Caption
Ċ	Apply 5mins	Share an image of a bun in a bag and have children try to write a caption on whiteboards or paper.
		a bun in a bag.
		Sing 'Baa, Baa, Black Sheep'.
		Read 'Bog Baby' Jeanne Willis.
	End of Session	Draw 'b' in a variety of sizes and media, for example using chalk to draw on the ground.
		Make grapheme with playdough.
		Explore words in environment for decoding.  Make a Bog baby.
		Mano a Dog Daby.

Lesson 22

#### **Resources**







Grapheme to Phoneme Cards

JL686 / HP00053054

Phonemic Awareness Cards
JL691 / HP00053055







Read & Write Decodables

JL690 / HP00055798

Phoneme Frame Cards
JL689 / HP00055799

Alien Word Cards
JL692 / HP00053056







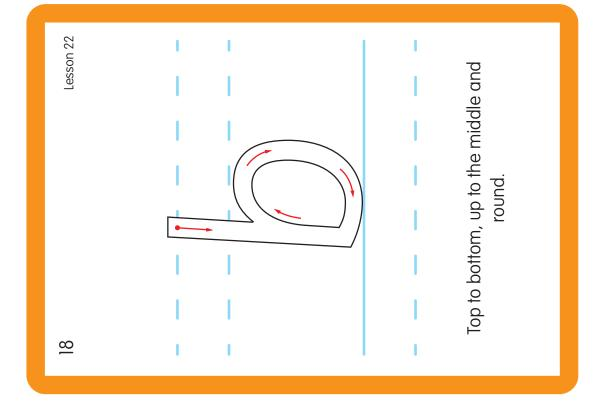
High Frequency Word Cards

JL688 / HP00055802



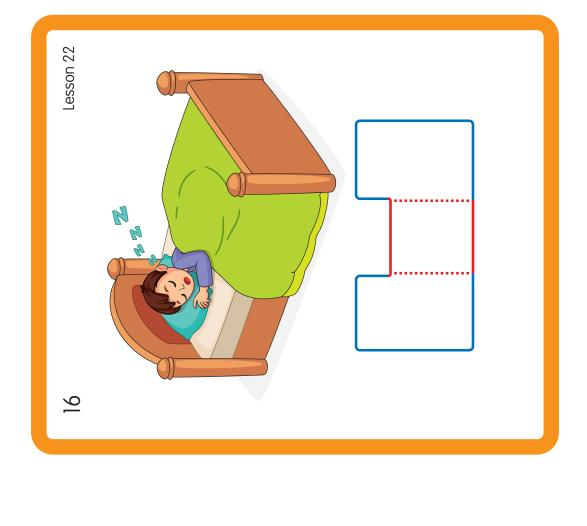
Lesson 22 banana bat ball

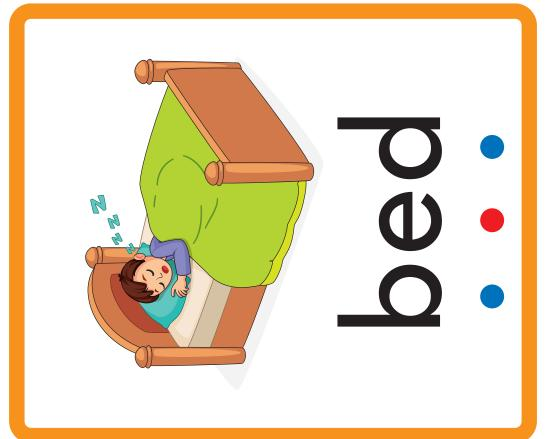
<u>∞</u>




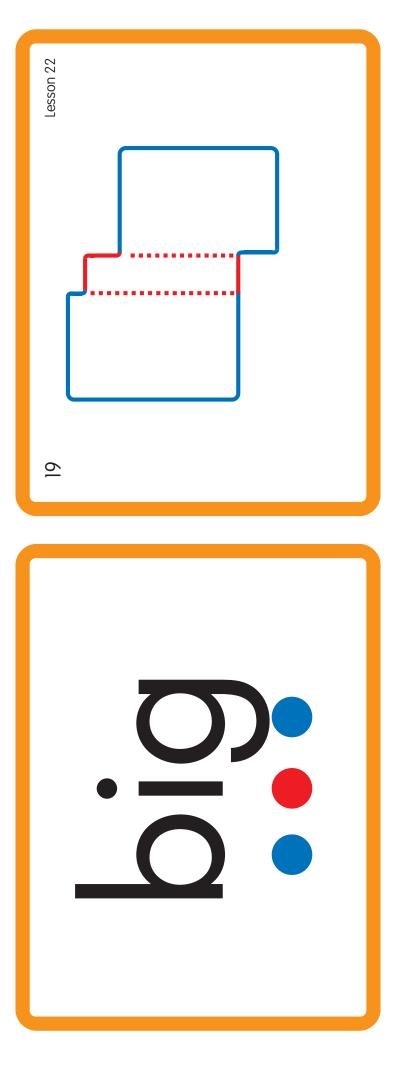


Read & Write Decodables - Phase 2, Book 2 JL690 / HP00055798

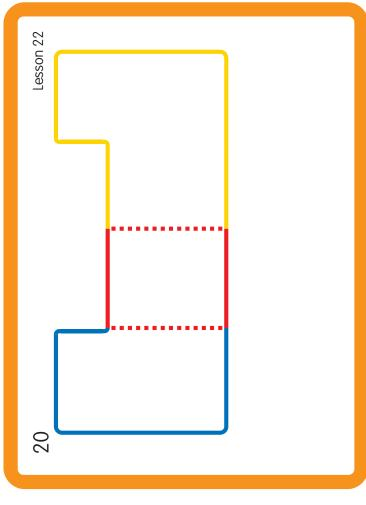





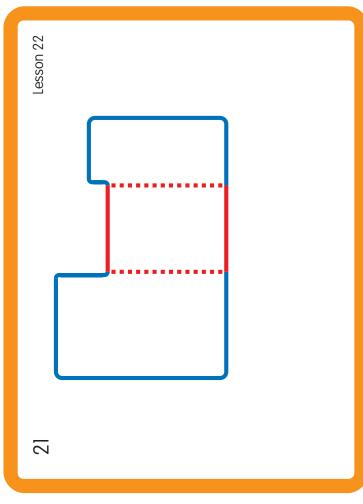












#### **Letter Sound 'f'**

## Week 5 - Wednesday

Objective	Learn and practise letter / sound f.
Revise	Recall s a t p i n m d g o c k ck e u r h b using flashcards.
Revise	Recall Common Exception Words as I is no go to into the put.
	<ul> <li>Hear Phonemes - Share 3 images or objects beginning with phoneme f (fish fan flower) say aloud, emphasis on initial letter. What can the children hear?</li> </ul>
	<ul> <li>Teach grapheme and alliteration caption 'f' funny face.</li> </ul>
	<ul> <li>Lowercase formation caption: Over and down, then across it.</li> </ul>
	Formation of grapheme - Trace f in the air.
	<ul> <li>Decoding – Explain using mnemonic on page 41.</li> </ul>
Teach 10mins	<ul> <li>Present the whole words on the IWB or flashcards fan fin fog to read. Model pressing the sound buttons to make the phoneme and model merging phonemes together to blend the words (option to have a different coloured sound button for under the vowel).</li> </ul>
	• Encoding – Explain using mnemonic on page 41.
	<ul> <li>Use a phoneme frame to show the children how to build the word fan with letters. Model writing the word.</li> </ul>
	Alien Word of the Day - fup.
	Common Exception Word - of.
	Explain that 'f' can make a /v/ sound (covered in a later phase).
	High Frequency Word - if.
	Model action and caption as children practise forming the letter.
	Write 'f' with magic finger in the air or trace on a partners back.
	Blending for Reading - Hands up, Pair up
Practise 10mins	Children are all given a card containing a previously learned word. Children walk around to clapping or music, then stop and hands up, pair up. Children read each others cards then trade and the process repeats itself a few times. Teacher and TAs must try and hear children reading and correct misconceptions or errors.
	if fit fun fig fed fin put cut cup pup pip pit put
Apply 5mins	Segmenting for Spelling - Write a Caption  Share an image of a cat and a fat rat and have children try to write a caption on whiteboards or paper.
	a cat and a fat rat.
End of Session	Sing 'Five Little Speckled Frogs'. Read 'Oi Frog' by Kes Gray. Draw 'f' in a variety of sizes and media, for example using chalk to draw on the ground. Make grapheme with playdough. Explore words in environment for decoding.
	Using pipe cleaners make an 'f' shape.

Draw or paint a frog or a fish.

#### **Resources**








Grapheme to Phoneme Cards

JL686 / HP00053054

Phonemic Awareness Cards
JL691 / HP00053055







Read & Write Decodables

JL690 / HP00055798

Phoneme Frame Cards
JL689 / HP00055799

Alien Word Cards JL692 / HP00053056





Common Exception Word Cards

JL687 / HP00055800

High Frequency Word Cards

JL688 / HP00055802




Lesson 23

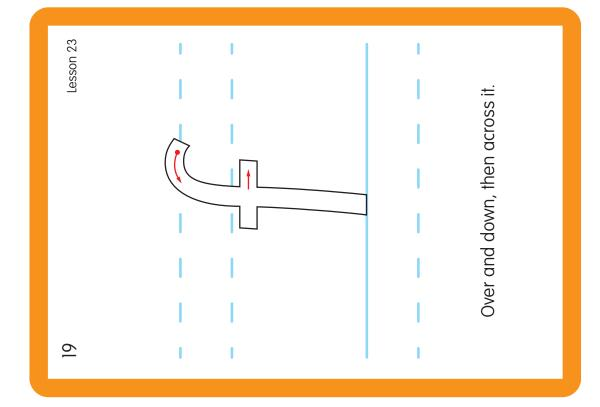
6

fan

flower

Phonemic Awareness Cards







Read & Write Decodables - Phase 2, Book 2

